

Stocks were mixed last week as investors parsed market-moving news nearly every trading day—from an unsettling AI update to White House news to Q4 corporate reports.

The Standard & Poor's 500 Index fell 1.00 percent while the Nasdaq Composite Index slid 1.64 percent. Meanwhile, the Dow Jones Industrial Average rose, picking up 0.27 percent. The MSCI EAFE Index, which tracks developed overseas stock markets, added 0.75 percent.<sup>1,2</sup>

#### A Choppy End to January

The week started on a down note with news that a Chinese artificial intelligence (AI) startup had made a breakthrough, which put pressure on a wide range of tech stocks. The tech-heavy Nasdaq fell 3 percent for the day, but the Dow Industrials ended the trading session slightly higher.<sup>3</sup>

Stocks were under pressure again mid-week as investors waited on news from the Federal Reserve. The Fed voted to hold firm on short-term interest rates. Even though the decision was widely expected, markets were under pressure again after the Wednesday afternoon announcement.<sup>4</sup>

Stocks rallied Thursday but reversed course Friday afternoon as traders adopted a more "risk-averse" position going into the weekend. There was a bit of anxiety knowing that the new administration's tariffs on Mexico and Canada were scheduled to take effect on Saturday.

Interestingly, it was the Dow Industrial's fourth-straight week outperforming both the S&P and the Nasdaq. $^5$ 



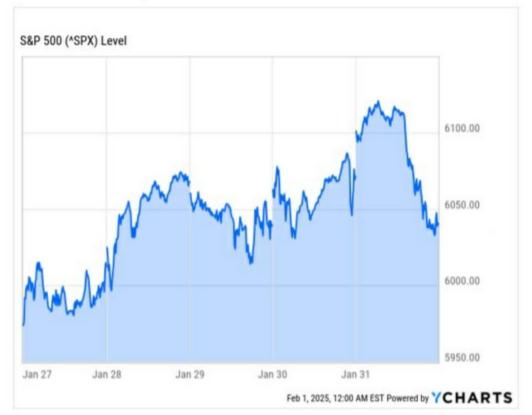
## YCHARTS

### Weekly Market Insights (WMI)

#### Major Index Return Summary

Name	1M TR	YTD TR	1Y TR	5Yr TR
<u>Dow Jones Industrial</u> Average	5.50%	5.58%	18.84%	72.21%
MSCI EAFE	5.51%	5.41%	10.15%	38.56%
Nasdaq Composite	1.02%	1.94%	27.81%	120.1%
S&P 500	2.87%	3.30%	24.97%	100.0%

#### S&P 500 Daily Close



#### **10-Year Note Review**

Indicator Name	Latest Value	1M Ago	1M Change
Date		3M Ago	3M Change
		1Y Ago	1Y Change
10 Year Treasury Rate	4.58%	4.58%	0.00% -
01/31/25		4.28%	7.01% 🔺
		3.99%	14,79%

Source: YCharts.com, February 1, 2025. Weekly performance is measured from Monday, January 27, to Friday, January 31. TR = total return for the index, which includes any dividends as well as any other cash distributions during the period. Treasury note yield is expressed in basis points.

#### **Black Swan Event**

It's hard to overstate how much the markets were caught off guard by Monday's news related to the success of a new AI startup based in  $China.^{6}$ 

What unsettled investors was the company's claim that it developed a competitive AI model that performs as well as its Western counterparts at a fraction of the cost. As the week progressed, markets started to process the news and began to evaluate whether it was truly a "black swan" event or just another development in the fast-moving world of AI.<sup>6</sup>

#### This Week: Key Economic Data

Monday: ISM Manufacturing. Construction Spending.

Tuesday: Motor Vehicle Sales.

**Wednesday:** ADP Employment Report. Factory Orders. ISM Services Index. Beige Book.

**Thursday:** Jobless Claims. International Trade in Goods and Services. Productivity and Costs.

#### Friday: Employment Situation.

Source: Investors Business Daily - Econoday economic calendar; January 30, 2025 The Econoday economic calendar lists upcoming U.S. economic data releases (including key economic indicators), Federal Reserve policy meetings, and speaking engagements of Federal Reserve officials. The content is developed from sources believed to be providing accurate information. The forecasts or forward-looking statements are based on assumptions and may not materialize. The forecasts also are subject to revision.

#### This Week: Companies Reporting Earnings

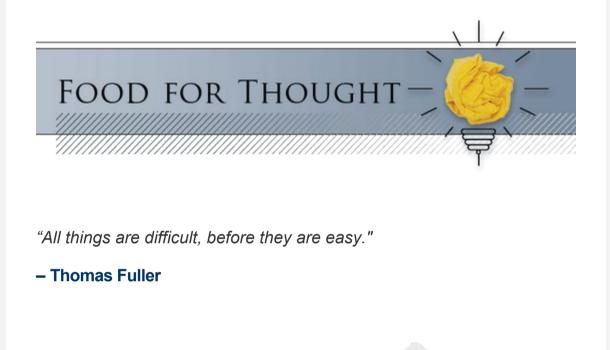
Monday: Palantir Technologies Inc. (PLTR)

**Tuesday:** Alphabet Inc. (GOOG, GOOGL), Merck & Co., Inc. (MRK), PepsiCo., Inc. (PEP), Advanced Micro Devices, Inc. (AMD), Pfizer Inc. (PFE), Amgen, Inc. (AMGN), KKR & Co. Inc. (KKR), Spotify Technology (SPOT)

**Wednesday:** The Walt Disney Company (DIS), Qualcomm Incorporated (QCOM), Boston Scientific Corporation (BSX), Uber Technologies, Inc. (UBER), Fiserv, Inc. (FI)

**Thursday:** Amazon.com, Inc. (AMZN), Eli Lilly and Company (LLY), Philip Morris International Inc. (PM), Honeywell International Inc. (HON), Bristol Myers Squibb Company (BMY), ConocoPhillips (COP)

Source: Zacks, January 30, 2025. Companies mentioned are for informational purposes only. It should not be considered a solicitation for the purchase or sale of the securities. Investing involves risks, and investment decisions should be based on your own goals, time horizon, and tolerance for risk. The return and principal value of investments will fluctuate as market conditions change. When sold, investments may be worth more or less than their original cost. Companies may reschedule when they report earnings without notice.





# Be On the Lookout for Unemployment Identity Theft Scams

With millions of people receiving unemployment, it's no surprise that scammers are taking advantage of this situation and filing fraudulent claims for unemployment compensation. They do this by using stolen personal information of taxpayers who haven't filed unemployment claims.

If you filed for unemployment and received an incorrect Form 1099-G, contact the issuing agency to request a revised form. When filing your federal tax return, you can also contact the IRS and request an identity protection PIN to protect your identity. Educate yourself on the many signs of identity theft and take the proper steps to help protect yourself.

This information is not a substitute for individualized tax advice. Please discuss your specific tax issues with a qualified tax professional.

Tip adapted from IRS<sup>7</sup>

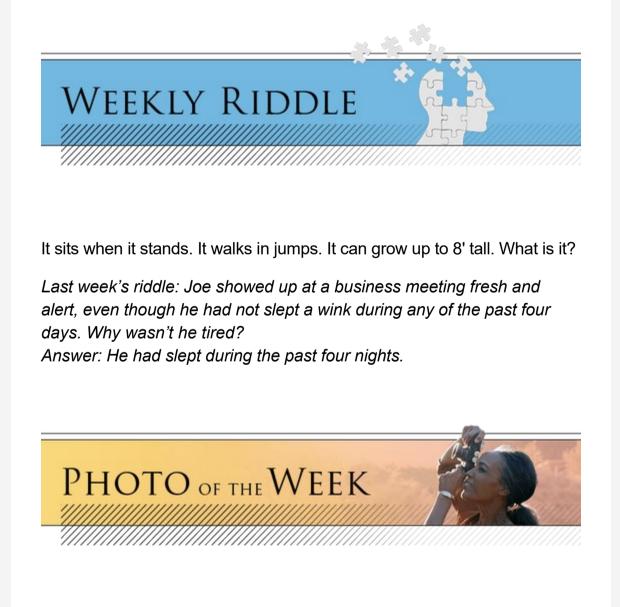


#### **Tips for Making Cleaning Your Closet Easier**

There's something satisfying about cleaning out your closet, especially at this time of year. Here are some tips on how to make spring cleaning your closet a little easier.

- Not sure what to keep or get rid of? Try the clothes hanger hack! Turn all your coat hangers around so they face away from you, and over the course of a month or two, turn the hangers around as you wear your clothes. Then, you can see what you wear and clean your closet accordingly.
- Separate your clothes by season and neatly pack away the clothes you aren't wearing for future use. To save space, use a vacuum sealer. Label your storage containers or bags to remember what's in each.
- Save space by shopping for wardrobe accessories like shoe organizers, slimmer hangers, or necklace/scarf organizers.

Tip adapted from Who What Wear<sup>8</sup>





Cape Peron Yellow Crab Francois Peron National Park, Australia

#### **Footnotes and Sources**

- 1. The Wall Street Journal, January 31, 2025
- 2. Investing.com, January 31, 2025
- 3. CNBC.com, January 27, 2025
- 4. The Wall Street Journal, January 29, 2025
- 5. CNBC.com, January 30, 2025
- 6. CNBC.com, January 30, 2025
- 7. IRS.gov, December 28, 2023
- 8. Who What Wear, October 3, 2024



#### Raymond Dahlman r.dahlman@dsafinancialgroup.com 281-823-5170

DSA Financial Group, Inc. President

http://www.dsafinancialgroup.com



Investing involves risks, and investment decisions should be based on your own goals, time horizon, and tolerance for risk. The return and principal value of investments will fluctuate as market conditions change. When sold, investments may be worth more or less than their original cost.

The forecasts or forward-looking statements are based on assumptions, may not materialize, and are subject to revision without notice.

The market indexes discussed are unmanaged, and generally, considered representative of their respective markets. Index performance is not indicative of the past performance of a particular investment. Indexes do not incur management fees, costs, and expenses. Individuals cannot directly invest in unmanaged indexes. Past performance does not guarantee future results.

The Dow Jones Industrial Average is an unmanaged index that is generally considered representative of large-capitalization companies on the U.S. stock market. Nasdaq Composite is an index of the common stocks and similar securities listed on the NASDAQ stock market and is considered a broad indicator of the performance of technology and growth companies. The MSCI EAFE Index was created by Morgan Stanley Capital International (MSCI) and serves as a benchmark of the performance of major international equity markets, as represented by 21 major MSCI indexes from Europe, Australia, and Southeast Asia. The S&P 500 Composite Index is an unmanaged group of securities that are considered to be representative of the stock market in general.

U.S. Treasury Notes are guaranteed by the federal government as to the timely payment of principal and interest. However, if you sell a Treasury Note prior to maturity, it may be worth more or less than the original price paid. Fixed income investments are subject to various risks including changes in interest rates, credit quality, inflation risk, market valuations, prepayments, corporate events, tax ramifications and other factors.

International investments carry additional risks, which include differences in financial reporting standards, currency exchange rates, political risks unique to a specific country, foreign taxes and regulations, and the potential for illiquid markets. These factors may result in greater share price volatility.

Please consult your financial professional for additional information.

This content is developed from sources believed to be providing accurate information. The information in this material is not intended as tax or legal advice. Please consult legal or tax professionals for specific information regarding your individual situation. This material was developed and produced by FMG Suite to provide information on a topic that may be of interest. FMG is not affiliated with the named representative, financial professional, Registered Investment Advisor, Broker-Dealer, nor state- or SEC-registered investment advisory firm. The opinions expressed and material provided are for general information, and they should not be considered a solicitation for the purchase or sale of any security.

Copyright 2025 FMG Suite.

Investment advisory services offered through DSA Financial Group, Inc., a registered investment adviser.

**Email Review Notice:** DSA Financial Group, Inc.'s outgoing and incoming e-mails are electronically archived and may be subject to review and/or disclosure by someone other than the recipient.

**Trade Instructions:** Do not send unsolicited trade instructions via e-mail. Unsolicited orders received via e-mail will not be honored, nor executed. We cannot ensure the security of information e-mailed over the Internet, so you should be careful when transmitting confidential information such as account numbers and security holdings.

Privacy Notice: This e-mail transmission is intended for the exclusive use of the individual or entity to whom it is

addressed and may contain information that is covered by the Electronic Communications Privacy Act (18 USC Sections 2510-2521). If you are not the intended recipient (or an employee or agent responsible for delivering this e-mail to the intended recipient), you are hereby notified that any copying, disclosure or distribution of this information is strictly prohibited. If you have received this e-mail in error, please notify me by return e-mail immediately, delete the e-mail and all attachments, and destroy all hard copies of same.

This informational email is an advertisement and you may opt out of receiving future emails. To opt out, please click the "Unsubscribe" link below.

This message was sent by DSA Financial Group, Inc. 281-823-5170 8310 South Valley Highway Suite 300 Englewood, CO 80112

Unsubscribe