

Stocks finished the week mixed, bookending losses around midweek gains as investors digested fresh inflation data.

The Standard & Poor's 500 Index slipped 0.64 percent, while the Nasdaq Composite Index ticked up 0.34 percent. The Dow Jones Industrial Average dropped 1.82 percent. The MSCI EAFE Index, which tracks developed overseas stock markets, slid 1.48 percent.^{1,2}

Up and Down Week

Stocks fell broadly over the first part of the week. Leading chipmakers who produce semiconductors for artificial intelligence applications were under pressure after Chinese regulators announced an antimonopoly investigation.³

Investors breathed a sigh of relief Wednesday morning following news that consumer inflation in November was in line with expectations. Mega-cap tech stocks led the rally, with the Nasdaq closing above 20,000 for the first time. Meanwhile, the Dow fell as healthcare stocks came under pressure.⁴

Stocks remained in the trading range for the rest of the week on mild concerns about Thursday's warmer-than-expected wholesale inflation report and a spending slowdown among lower-income consumers. The Dow registered its worst losing streak since 2020.^{5,6,7}



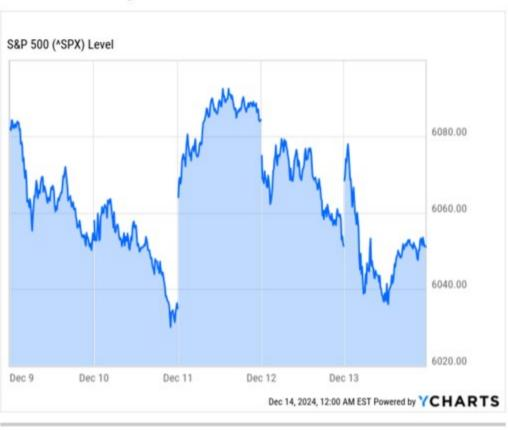
YCHARTS

Weekly Market Insights (WMI)

Major Index Return Summary

Name	1M TR	YTD TR	1Y TR	5Yr TR
<u>Dow Jones Industrial</u> Average	0.28%	18.66%	22.28%	72.92%
MSCI EAFE	2.09%	7.80%	12.51%	36.60%
Nasdaq Composite	3.32%	33.50%	37.94%	137.5%
S&P 500	1.27%	28.54%	32.13%	106.7%

S&P 500 Daily Close



10-Year Note Review

		1Y Ago	1Y Change
10 Year Treasury Rate	4.40%	4.44%	-0.90% 🔻
12/13/24		3.66%	20.22%
		4.04%	8.91%

Source: YCharts.com, December 14, 2024. Weekly performance is measured from Monday, December 9, to Friday, December 13. TR = total return for the index, which includes any dividends as well as any other cash distributions during the period. Treasury note yield is expressed in basis points.

Final Fed Meeting of 2024

The consumer price index ticked up to 2.7 percent on an annualized basis in November, as expected. The market's rally following the news reflected investor relief that inflation met expectations and that the increase from the prior month was slight.

Those two factors may reinforce the belief that the Fed would follow through with the December rate adjustment, which it penciled in back in September. The bellwether inflation measure was the last critical data point before the Fed's two-day meeting, scheduled to end on December 18.⁸

This Week: Key Economic Data

Tuesday: Federal Open Market Committee (FOMC) Meeting Begins. Retail Sales. Industrial Production. Business Inventories.

Wednesday: Housing Starts and Permits. FOMC Announcement. Fed Chair Press Conference.

Thursday: Gross Domestic Product. Existing Home Sales. Weekly Jobless Claims.

Friday: Personal Income and Outlays. Consumer Sentiment.


Source: Investors Business Daily - Econoday economic calendar; December 10, 2024 The Econoday economic calendar lists upcoming U.S. economic data releases (including key economic indicators), Federal Reserve policy meetings, and speaking engagements of Federal Reserve officials. The content is developed from sources believed to be providing accurate information. The forecasts or forward-looking statements are based on assumptions and may not materialize. The forecasts also are subject to revision.

This Week: Companies Reporting Earnings

Wednesday: Micron Technology, Inc. (MU)

Thursday: NIKE, Inc. (NKE), Cintas Corporation (CTAS), FedEx Corporation (FDX), Paychex Inc. (PAYX)

Source: Zacks, December 10, 2024. Companies mentioned are for informational purposes only. It should not be considered a solicitation for the purchase or sale of the securities. Investing involves risks, and investment decisions should be based on your own goals, time horizon, and tolerance for risk. The return and principal value of investments will fluctuate as market conditions change. When sold, investments may be worth more or less than their original cost. Companies may reschedule when they report earnings without notice.



"Who are wise in love, love most, say least."

– Alfred, Lord Tennyson



Have You Created Your IRS Online Account?

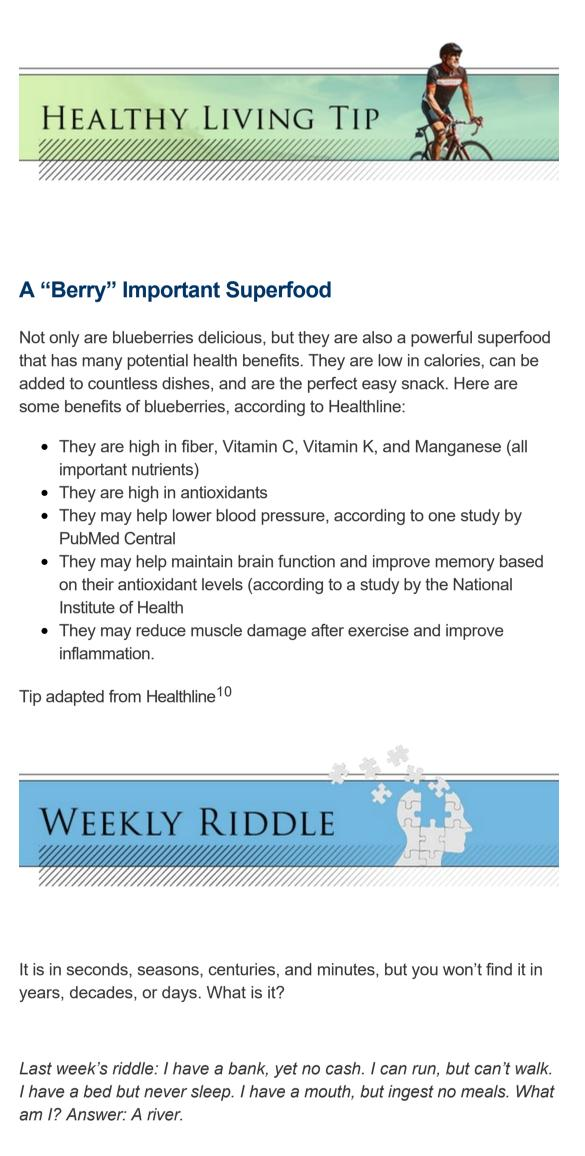
The IRS makes it easy to create an online account where you can view all kinds of account information, such as:

- Your payoff amount
- The balance if you owe taxes
- Your payment history
- Key information from your most current tax return
- Payment plan details if you have one
- Select IRS notices
- Economic payments (if you have any)
- Your address on file with the IRS

You can even pay online and receive a digital copy of your most recent tax return transcript.

This information is not a substitute for individualized tax advice. Please discuss your specific tax issues with a qualified tax professional.

Tip adapted from IRS⁹







Hong Kong Harbor Hong Kong, China

Footnotes and Sources

- 1. The Wall Street Journal, December 13, 2024
- 2. Investing.com, December 13, 2024
- 3. CNBC.com, December 10, 2024
- 4. The Wall Street Journal, December 11, 2024
- 5. The Wall Street Journal, December 12, 2024
- 6. CNBC.com, December 13, 2024
- 7. The Wall Street Journal, December 13, 2024
- 8. The Wall Street Journal, December 11, 2024
- 9.. IRS.gov, August 1, 2024
- 10. Healthline, August 1, 2024



Raymond Dahlman r.dahlman@dsafinancialgroup.com 281-823-5170

DSA Financial Group, Inc. President

http://www.dsafinancialgroup.com



Investing involves risks, and investment decisions should be based on your own goals, time horizon, and tolerance for risk. The return and principal value of investments will fluctuate as market conditions change. When sold, investments may be worth more or less than their original cost.

The forecasts or forward-looking statements are based on assumptions, may not materialize, and are subject to revision without notice.

The market indexes discussed are unmanaged, and generally, considered representative of their respective markets. Index performance is not indicative of the past performance of a particular investment. Indexes do not incur management fees, costs, and expenses. Individuals cannot directly invest in unmanaged indexes. Past performance does not guarantee future results.

The Dow Jones Industrial Average is an unmanaged index that is generally considered representative of large-capitalization companies on the U.S. stock market. Nasdaq Composite is an index of the common stocks and similar securities listed on the NASDAQ stock market and is considered a broad indicator of the performance of technology and growth companies. The MSCI EAFE Index was created by Morgan Stanley Capital International (MSCI) and serves as a benchmark of the performance of major international equity markets, as represented by 21 major MSCI indexes from Europe, Australia, and Southeast Asia. The S&P 500 Composite Index is an unmanaged group of securities that are considered to be representative of the stock market in general.

U.S. Treasury Notes are guaranteed by the federal government as to the timely payment of principal and interest. However, if you sell a Treasury Note prior to maturity, it may be worth more or less than the original price paid. Fixed income investments are subject to various risks including changes in interest rates, credit quality, inflation risk, market valuations, prepayments, corporate events, tax ramifications and other factors.

International investments carry additional risks, which include differences in financial reporting standards, currency exchange rates, political risks unique to a specific country, foreign taxes and regulations, and the potential for illiquid markets. These factors may result in greater share price volatility.

Please consult your financial professional for additional information.

This content is developed from sources believed to be providing accurate information. The information in this material is not intended as tax or legal advice. Please consult legal or tax professionals for specific information regarding your individual situation. This material was developed and produced by FMG Suite to provide information on a topic that may be of interest. FMG is not affiliated with the named representative, financial professional, Registered Investment Advisor, Broker-Dealer, nor state- or SEC-registered investment advisory firm. The opinions expressed and material provided are for general information, and they should not be considered a solicitation for the purchase or sale of any security.

Copyright 2024 FMG Suite.

Investment advisory services offered through DSA Financial Group, Inc., a registered investment adviser.

Email Review Notice: DSA Financial Group, Inc.'s outgoing and incoming e-mails are electronically archived and may be subject to review and/or disclosure by someone other than the recipient.

Trade Instructions: Do not send unsolicited trade instructions via e-mail. Unsolicited orders received via e-mail will not be honored, nor executed. We cannot ensure the security of information e-mailed over the Internet, so you should be careful when transmitting confidential information such as account numbers and security holdings.

Privacy Notice: This e-mail transmission is intended for the exclusive use of the individual or entity to whom it is

addressed and may contain information that is covered by the Electronic Communications Privacy Act (18 USC Sections 2510-2521). If you are not the intended recipient (or an employee or agent responsible for delivering this e-mail to the intended recipient), you are hereby notified that any copying, disclosure or distribution of this information is strictly prohibited. If you have received this e-mail in error, please notify me by return e-mail immediately, delete the e-mail and all attachments, and destroy all hard copies of same.

This informational email is an advertisement and you may opt out of receiving future emails. To opt out, please click the "Unsubscribe" link below.

This message was sent by DSA Financial Group, Inc. 281-823-5170 8310 South Valley Highway Suite 300 Englewood, CO 80112

Unsubscribe